

Goodrich Global

# ARTISTIC

# Exclusivewall

www.goodrichglobal.com



# FORMAT

**Full Panels** 

# AVAILABLE SIZE

#### **Butt-seam Panels**

Width : 30" Lengths : 8 - 15ft (Ordered in 1ft increments) (Horizon line position can be altered to the height in which you want. Please specify when ordering where you want the line positioned on the panel)

## FIRE RATING

ASTM Class A

### MINIMUM ORDER

50 sqft = 4.65 sqm (Custom lengths and colors available upon request)

Our wallpapers are hand-painted to order by skilled artisans. Due to the manufacturing process, color variations are to be expected and add to the beauty and character of your finished wall.

- Remove ordinary household dirt or smudges with mild soap and warm water.
- Clean with clean water and cleaner from top down with a sponge. When cleaning is completed, clean the wall again to remove any residual cleaner.
- Many cleaners will deteriorate with time and leave an amber stain on the wallcovering surface.
- Dry the surface with a soft, lint-free cloth or towel with a blotting action rather than rubbing.
- For a more difficult surface stain, use a stronger detergent according to the manufacturer's instructions.
- DO NOT use steel wool or powdered abrasive cleaner as it will cause undesirable appearance on the surface.
- DO NOT use active solvent-type cleaning preparations, such as nail polish remover, tar and bug removers, et cetera, because they will remove the surface paint and wallcovering's protective finsh.



BAJADA



TECOPA



PENUMBRA



UYUNI



SABATTIER

# INSTALLATION METHOD

Panels hung vertically, butt-seam panels

# PATTERN ORIENTATION

None







# Broken Lines Straight COLLECTION





# FORMAT

Tiles

# **AVAILABLE SIZE**

Squares

29" x 29"

### FIRE RATING

ASTM Class B

### MINIMUM ORDER

50 sqft = 4.65 sqm (Custom lengths and colors available upon request)

Our wallpapers are hand-painted to order by skilled artisans. Due to the manufacturing process, color variations are to be expected and add to the beauty and character of your finished wall.

- Remove ordinary household dirt or smudges with mild soap and warm water.
- Clean with clean water and cleaner from top down with a sponge. When cleaning is completed, clean the wall again to remove any residual cleaner.
- Many cleaners will deteriorate with time and leave an amber stain on the wallcovering surface.
- Dry the surface with a soft, lint-free cloth or towel with a blotting action rather than rubbing.
- For a more difficult surface stain, use a stronger detergent according to the manufacturer's instructions.
- DO NOT use steel wool or powdered abrasive cleaner as it will cause undesirable appearance on the surface.
- DO NOT use active solvent-type cleaning preparations, such as nail polish remover, tar and bug removers, et cetera, because they will remove the surface paint and wallcovering's protective finsh.



ADONIS STRAIGHT



NESO STRAIGHT



DESPENA STRAIGHT



PLUTO STRAIGHT



FLAT WHITE STRAIGHT




SAROSH STRAIGHT

# INSTALLATION METHOD

Butt-seam tiles

# PATTERN ORIENTATION



Square Tiles Stacked





# FORMAT

Tiles

# AVAILABLE SIZE

Rectangles	Squares
9" x 29"	14.5" x 14.5"
18" x 29"	29" x 29"
14" x 42"	
14" x 49"	

# FIRE RATING

ASTM Class A

# MINIMUM ORDER

50 sqft = 4.65 sqm (Custom lengths and colors available upon request)

Our wallpapers are hand-painted to order by skilled artisans. Due to the manufacturing process, color variations are to be expected and add to the beauty and character of your finished wall.

- Remove ordinary household dirt or smudges with mild soap and warm water.
- Clean with clean water and cleaner from top down with a sponge. When cleaning is completed, clean the wall again to remove any residual cleaner.
- Many cleaners will deteriorate with time and leave an amber stain on the wallcovering surface.
- Dry the surface with a soft, lint-free cloth or towel with a blotting action rather than rubbing.
- For a more difficult surface stain, use a stronger detergent according to the manufacturer's instructions.
- DO NOT use steel wool or powdered abrasive cleaner as it will cause undesirable appearance on the surface.
- DO NOT use active solvent-type cleaning preparations, such as nail polish remover, tar and bug removers, et cetera, because they will remove the surface paint and wallcovering's protective finsh.











COALESCE

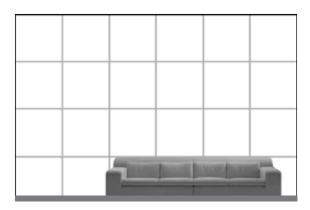
REBUS

UNIFY

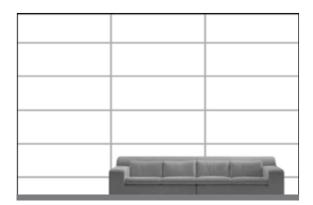
# INSTALLATION METHOD

Butt-seam tiles

# PATTERN ORIENTATION



Square Tiles Stacked



Rectangle Tiles Horizontally Stacked







# FORMAT

### **Full Panels**

## **AVAILABLE SIZE**

#### **Full Panels**

Width : 30" (28" Recommended usable) Lengths : 8 - 15ft (Ordered in 1ft increments)

### FIRE RATING

ASTM Class A

## MINIMUM ORDER

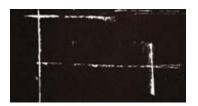
50 sqft = 4.65 sqm (Custom lengths and colors available upon request)

Our wallpapers are hand-painted to order by skilled artisans. Due to the manufacturing process, color variations are to be expected and add to the beauty and character of your finished wall.

### TIPS ON HOW TO TAKE CARE OF YOUR WALLCOVERING

- Remove ordinary household dirt or smudges with mild soap and warm water.
- Clean with clean water and cleaner from top down with a sponge. When cleaning is completed, clean the wall again to remove any residual cleaner.

- Many cleaners will deteriorate with time and leave an amber stain on the wallcovering surface.
- Dry the surface with a soft, lint-free cloth or towel with a blotting action rather than rubbing.
- For a more difficult surface stain, use a stronger detergent according to the manufacturer's instructions.
- DO NOT use steel wool or powdered abrasive cleaner as it will cause undesirable appearance on the surface.
- DO NOT use active solvent-type cleaning preparations, such as nail polish remover, tar and bug removers, et cetera, because they will remove the surface paint and wallcovering's protective finsh.











ENIGMA



# INSTALLATION METHOD

Panels hung vertically, double-cut or trim on site

# PATTERN ORIENTATION

Random pattern repeat







Goodrich Global SINCE 1983

# Crushed Metal collection VAHALLAN

### FORMAT

Full Panels Tiles

# **AVAILABLE SIZE**

#### **Full Panels**

Width : 30" (28" Recommended usable) Lengths : 8 - 15ft (Ordered in 1ft increments)

Rectangles	Squares
9" x 29"	14.5" x 14.5"
18" x 29"	29" x 29"

14" x 42" 14" x 49"

### FIRE RATING

ASTM Class A

MINIMUM ORDER

50 sqft = 4.65 sqm (Custom lengths and colors available upon request)

Our wallpapers are hand-painted to order by skilled artisans. Due to the manufacturing process, color variations are to be expected and add to the beauty and character of your finished wall.

### TIPS ON HOW TO TAKE CARE OF YOUR WALLCOVERING

- Remove ordinary household dirt or smudges with mild soap and warm water.
- Clean with clean water and cleaner from top down with a sponge. When cleaning is completed, clean the wall again to remove any residual cleaner.

Crushed

- Many cleaners will deteriorate with time and leave an amber stain on the wallcovering surface.
- Dry the surface with a soft, lint-free cloth or towel with a blotting action rather than rubbing.
- For a more difficult surface stain, use a stronger detergent according to the manufacturer's instructions.
- DO NOT use steel wool or powdered abrasive cleaner as it will cause undesirable appearance on the surface.
- DO NOT use active solvent-type cleaning preparations, such as nail polish remover, tar and bug removers, et cetera, because they will remove the surface paint and wallcovering's protective finsh.





ARTEMIDE

AZERI


# INSTALLATION METHOD

- Panels hung vertically, double-cut or trim on site
- Butt-seam tiles

# PATTERN ORIENTATION

Random pattern repeat







# Crystalline Embellished

# PRODUCT SPECIFICATION

# FORMAT

Tiles

## **AVAILABLE SIZE**

Rectangles	
9" x 29"	
18" x 29"	
14" x 42"	
14" x 49"	

**Squares** 14.5" x 14.5"

29" x 29"

### FIRE RATING

ASTM Class A (Fire retardant must be requested)

# MINIMUM ORDER

50 sqft = 4.65 sqm (Custom lengths and colors available upon request)

Our wallpapers are hand-painted to order by skilled artisans. Due to the manufacturing process, color variations are to be expected and add to the beauty and character of your finished wall.

- Remove ordinary household dirt or smudges with mild soap and warm water.
- Clean with clean water and cleaner from top down with a sponge. When cleaning is completed, clean the wall again to remove any residual cleaner.
- Many cleaners will deteriorate with time and leave an amber stain on the wallcovering surface.
- Dry the surface with a soft, lint-free cloth or towel with a blotting action rather than rubbing.
- For a more difficult surface stain, use a stronger detergent according to the manufacturer's instructions.
- DO NOT use steel wool or powdered abrasive cleaner as it will cause undesirable appearance on the surface.
- DO NOT use active solvent-type cleaning preparations, such as nail polish remover, tar and bug removers, et cetera, because they will remove the surface paint and wallcovering's protective finsh.



AMAZONITE EMBELLISHED




BLACK MARBLE EMBELLISHED



DIOPSIDE EMBELLISHED



KYANITE EMBELLISHED



RUBY EMBELLISHED



AMETRINE EMBELLISHED



BLUE DIAMOND EMBELLISHED



HEMATITE II EMBELLISHED



LAPIZ LAZULI EMBELLISHED



SMOKEY QUARTZ EMBELLISHED



AQUAMARINE EMBELLISHED



DIAMOND EMBELLISHED



JASPER EMBELLISHED



PYRITE EMBELLISHED

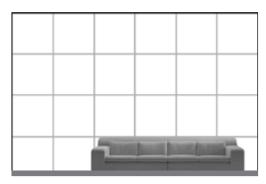


VICUS EMBELLISHED


# INSTALLATION METHOD

Butt-seam tiles

# PATTERN ORIENTATION



Square Tiles Stacked



Rectangle Tiles Horizontally Stacked





# FORMAT

### **Full Panels**

# AVAILABLE SIZE

#### **Butt-seam Panels**

Width : 30" Lengths : 8 - 15ft (Ordered in 1ft increments)

### FIRE RATING

ASTM Class A

# MINIMUM ORDER

50 sqft = 4.65 sqm (Custom lengths and colors available upon request)

Our wallpapers are hand-painted to order by skilled artisans. Due to the manufacturing process, color variations are to be expected and add to the beauty and character of your finished wall.

#### TIPS ON HOW TO TAKE CARE OF YOUR WALLCOVERING

- Remove ordinary household dirt or smudges with mild soap and warm water.
- Clean with clean water and cleaner from top down with a sponge. When cleaning is completed, clean the wall again to remove any residual cleaner.

E c l i p t i c c o l l e c t l O N

- Many cleaners will deteriorate with time and leave an amber stain on the wallcovering surface.
- Dry the surface with a soft, lint-free cloth or towel with a blotting action rather than rubbing.
- For a more difficult surface stain, use a stronger detergent according to the manufacturer's instructions.
- DO NOT use steel wool or powdered abrasive cleaner as it will cause undesirable appearance on the surface.
- DO NOT use active solvent-type cleaning preparations, such as nail polish remover, tar and bug removers, et cetera, because they will remove the surface paint and wallcovering's protective finsh.



APHELION



OPUS



APOLUNE



PERIHELION



EQUINOX



POLOID



SAVOS



SOLSTICE

# INSTALLATION METHOD

Panels hung vertically, butt-seam panels

# PATTERN ORIENTATION

None







# FORMAT

Tiles

# AVAILABLE SIZE

Rectangles	Squares
9" x 29"	14.5" x 14.5"
18" x 29"	29" x 29"
14" x 42"	
14" x 49"	

# FIRE RATING

ASTM Class B

# MINIMUM ORDER

50 sqft = 4.65 sqm (Custom lengths and colors available upon request)

Our wallpapers are hand-painted to order by skilled artisans. Due to the manufacturing process, color variations are to be expected and add to the beauty and character of your finished wall.

- Remove ordinary household dirt or smudges with mild soap and warm water.
- Clean with clean water and cleaner from top down with a sponge. When cleaning is completed, clean the wall again to remove any residual cleaner.
- Many cleaners will deteriorate with time and leave an amber stain on the wallcovering surface.
- Dry the surface with a soft, lint-free cloth or towel with a blotting action rather than rubbing.
- For a more difficult surface stain, use a stronger detergent according to the manufacturer's instructions.
- DO NOT use steel wool or powdered abrasive cleaner as it will cause undesirable appearance on the surface.
- DO NOT use active solvent-type cleaning preparations, such as nail polish remover, tar and bug removers, et cetera, because they will remove the surface paint and wallcovering's protective finsh.





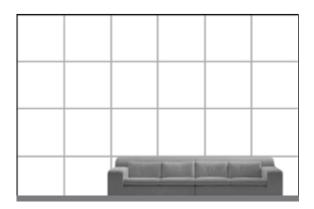
ARTEMIS

GALENA

# INSTALLATION METHOD

- Butt-seam tiles
- Random pattern repeat

# PATTERN ORIENTATION



Square Tiles Stacked

 The second second in	Vice Provide State

Rectangle Tiles Horizontally Stacked







**E** c o l

Ο

# PRODUCT SPECIFICATION

# FORMAT

### **Full Panels**

# AVAILABLE SIZE

#### **Butt-seam Panels**

Width : 29" Lengths : 8 - 15ft (Ordered in 1ft increments)

# FIRE RATING

ASTM Class A

# MINIMUM ORDER

50 sqft = 4.65 sqm (Custom lengths and colors available upon request)

Our wallpapers are hand-painted to order by skilled artisans. Due to the manufacturing process, color variations are to be expected and add to the beauty and character of your finished wall.

- Remove ordinary household dirt or smudges with mild soap and warm water.
- Clean with clean water and cleaner from top down with a sponge. When cleaning is completed, clean the wall again to remove any residual cleaner.
- Many cleaners will deteriorate with time and leave an amber stain on the wallcovering surface.
- Dry the surface with a soft, lint-free cloth or towel with a blotting action rather than rubbing.
- For a more difficult surface stain, use a stronger detergent according to the manufacturer's instructions.
- DO NOT use steel wool or powdered abrasive cleaner as it will cause undesirable appearance on the surface.
- DO NOT use active solvent-type cleaning preparations, such as nail polish remover, tar and bug removers, et cetera, because they will remove the surface paint and wallcovering's protective finsh.









CARLIN





LIDA



TONOPAH

LORAY

OSINO

# INSTALLATION METHOD

Butt-seam panels

# PATTERN ORIENTATION

9.5" vertical pattern repeat







Enchan

# FORMAT

### **Full Panels**

# AVAILABLE SIZE

#### **Full Panels**

Width : 30" (28" Recommended usable) Lengths : 8 - 15ft (Ordered in 1ft increments)

### FIRE RATING

ASTM Class A (Fire retardant must be requested)

#### MINIMUM ORDER

50 sqft = 4.65 sqm (Custom lengths and colors available upon request)

Our wallpapers are hand-painted to order by skilled artisans. Due to the manufacturing process, color variations are to be expected and add to the beauty and character of your finished wall.

- Remove ordinary household dirt or smudges with mild soap and warm water.
- Clean with clean water and cleaner from top down with a sponge. When cleaning is completed, clean the wall again to remove any residual cleaner.
- Many cleaners will deteriorate with time and leave an amber stain on the wallcovering surface.
- Dry the surface with a soft, lint-free cloth or towel with a blotting action rather than rubbing.
- For a more difficult surface stain, use a stronger detergent according to the manufacturer's instructions.
- DO NOT use steel wool or powdered abrasive cleaner as it will cause undesirable appearance on the surface.
- DO NOT use active solvent-type cleaning preparations, such as nail polish remover, tar and bug removers, et cetera, because they will remove the surface paint and wallcovering's protective finsh.



ARCADIA



EDEN



SPELLBOUND



BLISS



# NOCTURNE



UTOPIA

# INSTALLATION METHOD

Panels hung vertically, double-cut or trim on site

# PATTERN ORIENTATION



### PATTERN C

The above diagram represents Pattern C installed. The panel itself will be installed vertically on the wall while the pattern within the panel will run horizontally.



# PATTERN D

The above diagram represents Pattern D installed. The panel itself will be installed vertically on the wall and the pattern within the panel will also run vertically.



CELESTE



PHRENOS



XANADU





VAHALLAN HAND-PAINTED WALL COVERINGS

# FORMAT

### **Full Panels**

# AVAILABLE SIZE

#### **Full Panels**

Width : 30" untrimmed (28" Recommended usable) Lengths : 8 - 15ft (Ordered in 1ft increments)

# FIRE RATING

ASTM Class A

#### MINIMUM ORDER

50 sqft = 4.65 sqm (Custom lengths and colors available upon request)

Our wallpapers are hand-painted to order by skilled artisans. Due to the manufacturing process, color variations are to be expected and add to the beauty and character of your finished wall.

### TIPS ON HOW TO TAKE CARE OF YOUR WALLCOVERING

- Remove ordinary household dirt or smudges with mild soap and warm water.
- Clean with clean water and cleaner from top down with a sponge. When cleaning is completed, clean the wall again to remove any residual cleaner.

Enchanted Brushed

- Many cleaners will deteriorate with time and leave an amber stain on the wallcovering surface.
- Dry the surface with a soft, lint-free cloth or towel with a blotting action rather than rubbing.
- For a more difficult surface stain, use a stronger detergent according to the manufacturer's instructions.
- DO NOT use steel wool or powdered abrasive cleaner as it will cause undesirable appearance on the surface.
- DO NOT use active solvent-type cleaning preparations, such as nail polish remover, tar and bug removers, et cetera, because they will remove the surface paint and wallcovering's protective finsh.





DUO





ENTHRAL



EUPHORIA

DUET

NIRVANA

# ZION

# INSTALLATION METHOD

Panels hung vertically, double-cut or trim on site

# PATTERN ORIENTATION



# PATTERN C

The above diagram represents Pattern C installed. The panel itself will be installed vertically on the wall while the pattern within the panel will run horizontally.





# FORMAT

### **Full Panels**

# **AVAILABLE SIZE**

#### **Full Panels**

Width : 30" (28" Recommended usable) Lengths : 8 - 15ft (Ordered in 1ft increments)

# FIRE RATING

ASTM Class A

# MINIMUM ORDER

50 sqft = 4.65 sqm (Custom lengths and colors available upon request)

Our wallpapers are hand-painted to order by skilled artisans. Due to the manufacturing process, color variations are to be expected and add to the beauty and character of your finished wall.

- Remove ordinary household dirt or smudges with mild soap and warm water.
- Clean with clean water and cleaner from top down with a sponge. When cleaning is completed, clean the wall again to remove any residual cleaner.
- Many cleaners will deteriorate with time and leave an amber stain on the wallcovering surface.
- Dry the surface with a soft, lint-free cloth or towel with a blotting action rather than rubbing.
- For a more difficult surface stain, use a stronger detergent according to the manufacturer's instructions.
- DO NOT use steel wool or powdered abrasive cleaner as it will cause undesirable appearance on the surface.
- DO NOT use active solvent-type cleaning preparations, such as nail polish remover, tar and bug removers, et cetera, because they will remove the surface paint and wallcovering's protective finsh.







PEARL

POLARIS

# SILVER BIRCH

# INSTALLATION METHOD

Panels hung vertically, double-cut or trim on site



# PATTERN D

The above diagram represents Pattern D installed. The panel itself will be installed vertically on the wall and the pattern within the panel will also run vertically.





Goodrich Global

# Gradiens collection VAHALLAN

# FORMAT

### **Full Panels**

# **AVAILABLE SIZE**

#### **Full Panels**

Width : 30" (28" Recommended usable) Lengths : 8 - 15ft (Ordered in 1ft increments)

# FIRE RATING

ASTM Class A

# MINIMUM ORDER

50 sqft = 4.65 sqm (Custom lengths and colors available upon request)


Our wallpapers are hand-painted to order by skilled artisans. Due to the manufacturing process, color variations are to be expected and add to the beauty and character of your finished wall.

### TIPS ON HOW TO TAKE CARE OF YOUR WALLCOVERING

- Remove ordinary household dirt or smudges with mild soap and warm water.
- Clean with clean water and cleaner from top down with a sponge. When cleaning is completed, clean the wall again to remove any residual cleaner.

Gradi

- Many cleaners will deteriorate with time and leave an amber stain on the wallcovering surface.
- Dry the surface with a soft, lint-free cloth or towel with a blotting action rather than rubbing.
- For a more difficult surface stain, use a stronger detergent according to the manufacturer's instructions.
- DO NOT use steel wool or powdered abrasive cleaner as it will cause undesirable appearance on the surface.
- DO NOT use active solvent-type cleaning preparations, such as nail polish remover, tar and bug removers, et cetera, because they will remove the surface paint and wallcovering's protective finsh.





TRACE

VESTIGE

# INSTALLATION METHOD

Panels hung vertically, double-cut or trim on site

# PATTERN ORIENTATION

2.5" vertical pattern repeat







# FORMAT

### **Full Panels**

# **AVAILABLE SIZE**

#### **Full Panels**

Width : 30" (28" Recommended usable) Lengths : 8 - 15ft (Ordered in 1ft increments)

# FIRE RATING

ASTM Class A

# MINIMUM ORDER

50 sqft = 4.65 sqm (Custom lengths and colors available upon request)

Our wallpapers are hand-painted to order by skilled artisans. Due to the manufacturing process, color variations are to be expected and add to the beauty and character of your finished wall.

### TIPS ON HOW TO TAKE CARE OF YOUR WALLCOVERING

- Remove ordinary household dirt or smudges with mild soap and warm water.
- Clean with clean water and cleaner from top down with a sponge. When cleaning is completed, clean the wall again to remove any residual cleaner.

Merr

- Many cleaners will deteriorate with time and leave an amber stain on the wallcovering surface.
- Dry the surface with a soft, lint-free cloth or towel with a blotting action rather than rubbing.
- For a more difficult surface stain, use a stronger detergent according to the manufacturer's instructions.
- DO NOT use steel wool or powdered abrasive cleaner as it will cause undesirable appearance on the surface.
- DO NOT use active solvent-type cleaning preparations, such as nail polish remover, tar and bug removers, et cetera, because they will remove the surface paint and wallcovering's protective finsh.



BELLAGIO





CASTANO





DOVER



TIVOLI

PURE

SAVONNA

# INSTALLATION METHOD

- Panels hung vertically, double-cut or trim on site
- Random pattern repeat

# PATTERN ORIENTATION



# PATTERN D

The above diagram represents Pattern D installed. The panel itself will be installed vertically on the wall and the pattern within the panel will also run vertically.





# FORMAT

### **Full Panels**

# **AVAILABLE SIZE**

#### **Full Panels**

Width : 30" (28" Recommended usable) Lengths : up to 22ft (Ordered in 1ft increments)

### FIRE RATING

ASTM Class A (upon request)

# MINIMUM ORDER

50 sqft = 4.65 sqm (Custom lengths and colors available upon request)

Our wallpapers are hand-painted to order by skilled artisans. Due to the manufacturing process, color variations are to be expected and add to the beauty and character of your finished wall.

- Remove ordinary household dirt or smudges with mild soap and warm water.
- Clean with clean water and cleaner from top down with a sponge. When cleaning is completed, clean the wall again to remove any residual cleaner.
- Many cleaners will deteriorate with time and leave an amber stain on the wallcovering surface.
- Dry the surface with a soft, lint-free cloth or towel with a blotting action rather than rubbing.
- For a more difficult surface stain, use a stronger detergent according to the manufacturer's instructions.
- DO NOT use steel wool or powdered abrasive cleaner as it will cause undesirable appearance on the surface.
- DO NOT use active solvent-type cleaning preparations, such as nail polish remover, tar and bug removers, et cetera, because they will remove the surface paint and wallcovering's protective finsh.



AXIAL



MYTON



DURANGO



NIGHTLANDS



GREYSTONE



PAGOSA



TODONAS

WILCOX

# INSTALLATION METHOD

- Panels hung horizontally (railroaded), double-cut or trim on site
- 4-5" vertical pattern repeat

# PATTERN ORIENTATION



# PATTERN D

The above diagram represents the pattern hung horizontally or railroaded.





# Narmada collection VAHALLAN MACHALLAN

# FORMAT

Tiles

# AVAILABLE SIZE

Rectangles	Squares
9" x 29"	14.5" x 14.5"
18" x 29"	29" x 29"
14" x 42"	
14" x 49"	

# FIRE RATING

ASTM Class A

# MINIMUM ORDER

50 sqft = 4.65 sqm (Custom lengths and colors available upon request)

Our wallpapers are hand-painted to order by skilled artisans. Due to the manufacturing process, color variations are to be expected and add to the beauty and character of your finished wall.

### TIPS ON HOW TO TAKE CARE OF YOUR WALLCOVERING

- Remove ordinary household dirt or smudges with mild soap and warm water.
- Clean with clean water and cleaner from top down with a sponge. When cleaning is completed, clean the wall again to remove any residual cleaner.

Narmada

- Many cleaners will deteriorate with time and leave an amber stain on the wallcovering surface.
- Dry the surface with a soft, lint-free cloth or towel with a blotting action rather than rubbing.
- For a more difficult surface stain, use a stronger detergent according to the manufacturer's instructions.
- DO NOT use steel wool or powdered abrasive cleaner as it will cause undesirable appearance on the surface.
- DO NOT use active solvent-type cleaning preparations, such as nail polish remover, tar and bug removers, et cetera, because they will remove the surface paint and wallcovering's protective finsh.



BUCORA



KATUBA



PARIAN



CALACATTA



MARFIL




SKYROS

# INSTALLATION METHOD

Butt-seam tiles

# PATTERN ORIENTATION



Square Tiles Stacked




DALATI



MARIANNA



VERONA



Rectangle Tiles Horizontally Stacked





Seyche

# FORMAT

### **Full Panels**

# **AVAILABLE SIZE**

#### **Full Panels**

Width : 30" (28" Recommended usable) Lengths : 8 - 15ft (Ordered in 1ft increments)

# FIRE RATING

ASTM Class A

# MINIMUM ORDER

50 sqft = 4.65 sqm (Custom lengths and colors available upon request)

Our wallpapers are hand-painted to order by skilled artisans. Due to the manufacturing process, color variations are to be expected and add to the beauty and character of your finished wall.

- Remove ordinary household dirt or smudges with mild soap and warm water.
- Clean with clean water and cleaner from top down with a sponge. When cleaning is completed, clean the wall again to remove any residual cleaner.
- Many cleaners will deteriorate with time and leave an amber stain on the wallcovering surface.
- Dry the surface with a soft, lint-free cloth or towel with a blotting action rather than rubbing.
- For a more difficult surface stain, use a stronger detergent according to the manufacturer's instructions.
- DO NOT use steel wool or powdered abrasive cleaner as it will cause undesirable appearance on the surface.
- DO NOT use active solvent-type cleaning preparations, such as nail polish remover, tar and bug removers, et cetera, because they will remove the surface paint and wallcovering's protective finsh.



BALEINE



LUNAY



TERNAY

# INSTALLATION METHOD

Panels hung vertically, double-cut or trim on site

BELAIR

MAHEY

# PATTERN ORIENTATION



# PATTERN C

The above diagram represents Pattern C installed. The panel itself will be installed vertically on the wall while the pattern within the panel will run horizontally.



# PATTERN D

The above diagram represents Pattern D installed. The panel itself will be installed vertically on the wall and the pattern within the panel will also run vertically.



KERLAN



ROYALE





larra

# FORMAT

### **Full Panels**

# **AVAILABLE SIZE**

#### **Full Panels**

Width : 30" (28" Recommended usable) Lengths : 8 - 15ft (Ordered in 1ft increments)

# FIRE RATING

ASTM Class A

# MINIMUM ORDER

50 sqft = 4.65 sqm (Custom lengths and colors available upon request)

Our wallpapers are hand-painted to order by skilled artisans. Due to the manufacturing process, color variations are to be expected and add to the beauty and character of your finished wall.

- Remove ordinary household dirt or smudges with mild soap and warm water.
- Clean with clean water and cleaner from top down with a sponge. When cleaning is completed, clean the wall again to remove any residual cleaner.
- Many cleaners will deteriorate with time and leave an amber stain on the wallcovering surface.
- Dry the surface with a soft, lint-free cloth or towel with a blotting action rather than rubbing.
- For a more difficult surface stain, use a stronger detergent according to the manufacturer's instructions.
- DO NOT use steel wool or powdered abrasive cleaner as it will cause undesirable appearance on the surface.
- DO NOT use active solvent-type cleaning preparations, such as nail polish remover, tar and bug removers, et cetera, because they will remove the surface paint and wallcovering's protective finsh.



ARLINGTON





BENBROOK





# CROWLEY



PANTEGO

# HALTOM

HASLET

# INSTALLATION METHOD

Panels hung vertically, double-cut or trim on site

# PATTERN ORIENTATION



# PATTERN C

The above diagram represents Pattern C installed. The panel itself will be installed vertically on the wall while the pattern within the panel will run horizontally.



# PATTERN D

The above diagram represents Pattern D installed. The panel itself will be installed vertically on the wall and the pattern within the panel will also run vertically.





# PRODUCT SPECIFICATION

### FORMAT

### **Full Panels**

### **AVAILABLE SIZE**

### **Full Panels**

Width : 30" untrimmed (28" Recommended usable) Lengths : 8 - 15ft (Ordered in 1ft increments)

### FIRE RATING

ASTM Class A

### MINIMUM ORDER

50 sqft = 4.65 sqm (Custom lengths and colors available upon request)

Our wallpapers are hand-painted to order by skilled artisans. Due to the manufacturing process, color variations are to be expected and add to the beauty and character of your finished wall.

### TIPS ON HOW TO TAKE CARE OF YOUR WALLCOVERING

- Remove ordinary household dirt or smudges with mild soap and warm water.
- Clean with clean water and cleaner from top down with a sponge. When cleaning is completed, clean the wall again to remove any residual cleaner.
- Many cleaners will deteriorate with time and leave an amber stain on the wallcovering surface.
- Dry the surface with a soft, lint-free cloth or towel with a blotting action rather than rubbing.
- For a more difficult surface stain, use a stronger detergent according to the manufacturer's instructions.
- DO NOT use steel wool or powdered abrasive cleaner as it will cause undesirable appearance on the surface.
- DO NOT use active solvent-type cleaning preparations, such as nail polish remover, tar and bug removers, et cetera, because they will remove the surface paint and wallcovering's protective finsh.



CARAVAGGIO



TREVISO



VISENTINI



DEPERO



VASARI



ZUCCARI

# INSTALLATION METHOD

Panels hung vertically, double-cut or trim on site

## PATTERN ORIENTATION



### PATTERN C

The above diagram represents Pattern C installed. The panel itself will be installed vertically on the wall while the pattern within the panel will run horizontally.



RAPHAEL



VECCHIETTA







# PRODUCT SPECIFICATION

### FORMAT

Full Panels Tiles

### **AVAILABLE SIZE**

### **Full Panels**

Width : 30" (28" Recommended usable) Lengths : 8 - 15ft (Ordered in 1ft increments)

Rectangles	Squares
9" x 29"	14.5" x 14.5"
18" x 29"	29" x 29"

14" x 42" 14" x 49"

### FIRE RATING

ASTM Class A

MINIMUM ORDER

50 sqft = 4.65 sqm (Custom lengths and colors available upon request)

Our wallpapers are hand-painted to order by skilled artisans. Due to the manufacturing process, color variations are to be expected and add to the beauty and character of your finished wall.

### TIPS ON HOW TO TAKE CARE OF YOUR WALLCOVERING

- Remove ordinary household dirt or smudges with mild soap and warm water.
- Clean with clean water and cleaner from top down with a sponge. When cleaning is completed, clean the wall again to remove any residual cleaner.

Tracc

Q

- Many cleaners will deteriorate with time and leave an amber stain on the wallcovering surface.
- Dry the surface with a soft, lint-free cloth or towel with a blotting action rather than rubbing.
- For a more difficult surface stain, use a stronger detergent according to the manufacturer's instructions.
- DO NOT use steel wool or powdered abrasive cleaner as it will cause undesirable appearance on the surface.
- DO NOT use active solvent-type cleaning preparations, such as nail polish remover, tar and bug removers, et cetera, because they will remove the surface paint and wallcovering's protective finsh.



BRADDOCK





CAROLINA





GOBI



VEYDA II

## MELANGE


TALESIN

# INSTALLATION METHOD

- Panels hung vertically, double-cut or trim on site
- Butt-seam tiles

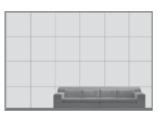
## PATTERN ORIENTATION





## PATTERN C

The above diagram represents Pattern C installed. The panel itself will be installed vertically on the wall while the pattern within the panel will run horizontally.



Square Tiles Stacked

 Test ball b	STATISTICS.

Rectangle Tiles Horizontally Stacked





# PRODUCT SPECIFICATION

### FORMAT

### **Full Panels**

### **AVAILABLE SIZE**

### **Full Panels**

Width : 30" untrimmed (28" Recommended usable) Lengths : up to 22ft (Ordered in 1ft increments)

### FIRE RATING

ASTM Class B

### MINIMUM ORDER

50 sqft = 4.65 sqm (Custom lengths and colors available upon request)

Our wallpapers are hand-painted to order by skilled artisans. Due to the manufacturing process, color variations are to be expected and add to the beauty and character of your finished wall.

### TIPS ON HOW TO TAKE CARE OF YOUR WALLCOVERING

- Remove ordinary household dirt or smudges with mild soap and warm water.
- Clean with clean water and cleaner from top down with a sponge. When cleaning is completed, clean the wall again to remove any residual cleaner.
- Many cleaners will deteriorate with time and leave an amber stain on the wallcovering surface.
- Dry the surface with a soft, lint-free cloth or towel with a blotting action rather than rubbing.
- For a more difficult surface stain, use a stronger detergent according to the manufacturer's instructions.
- DO NOT use steel wool or powdered abrasive cleaner as it will cause undesirable appearance on the surface.
- DO NOT use active solvent-type cleaning preparations, such as nail polish remover, tar and bug removers, et cetera, because they will remove the surface paint and wallcovering's protective finsh.



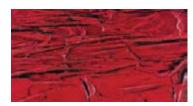
AUTUMN HARBOR




DRIFTWOOD



SUMMER SWELL



CRIMSON TIDE



### SHOAL



WARM SAND



DEEP BLUE



STORMY SKY



WHITE CAP

# INSTALLATION METHOD

Panels hung horizontally (railroaded), double-cut or trim on site

## PATTERN ORIENTATION



### PATTERN D

The above diagram represents the pattern hung horizontally or railroaded.



www.goodrichglobal.com